

SEDONA BY LYNX™ SERIES

30'' SEDONA BUILT-IN GRILL WITH 2 STAINLESS STEEL BURNERS (L500)







L500 PRODUCT OVERVIEW

- Variable power—two Stainless Steel Burners combining to provide up to 46,000 BTU
- Consistent assurance—direct spark ignition with battery backup
- Perfect clarity—dual halogen grill surface lights
- Quick visibility—temperature gauge
- Easy opening—Lynx Hood Assist Kit
- Steadfast durability—heavy-duty welded construction eliminates gaps where grease can collect
- Ample capacity—733 square inches of cooking surface (508 primary, 225 secondary)
- Beautiful illumination—blue-lit control knobs
- Steady performance—heat-stabilizing design
- Smooth opening—fluid rotation handle
- Premier platform—stainless steel grilling grates



L500 PRODUCT FEATURES


The Sedona by Lynx[™] Series is always evolving to be the best at something new. That philosophy is reflected in its features. We've refined these features to give you a grilling experience that's both simple and stunning.



STAINLESS STEEL BURNERS



SPARK IGNITION SYSTEM



CERAMIC RADIANT BRIQUETTES



SEAMLESS WELDED CONSTRUCTION



EXPANSIVE GRILLING SURFACE

C to cab

Tace


9/16" for Grills



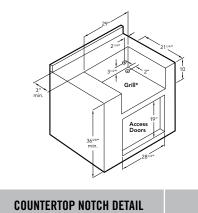
INTEGRATED ILLUMINATION

FOR MORE **INFORMATION ON** SEDONA BY LYNX™ SERIES **PRODUCT FEATURES**, PLEASE VISIT LYNXGRILLS.COM

L500 ISLAND PREPARATION



LYNX HOOD ASSIST



Depth equals

1/2" for Complementary Products

countertop

overhang

* 2" round hole must be located at rear of grill cutout. 120V GFI outlet must be located within 6' of the 2" hole.

CUT-OUT DIMENSIONS: WIDTH: 29" / HEIGHT: 10" / DEPTH: 21.25"

SHIPPING DIMENSIONS: WIDTH 35" / HEIGHT 33.5" / DEPTH 30" SHIPPING WEIGHT: 168 POUNDS



PRODUCT TECHNICAL SPECIFICATIONS





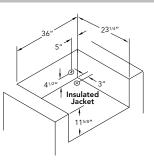


ELECTRICAL REQUIREMENTS: INSTALLATION REQUIRES AN OUTDOOR 120V/15GFI ELECTRICAL OUTLET ADJACENT TO PRODUCT



COOKING CONFIGURATION: BUILT-IN GRILL WITH 1 PROSEAR INFRARED BURNER AND 1 STAINLESS STEEL BURNER





Note: Insulating jacket required for all grills installed into a combustible enclosure. For natural gas grills, ommends using ¾" gas lines. Side burners may be rotated 90 degrees. See installation manuals for details.

IDLYNX FOR EVEN MORE ON THIS PRODUCT AND OTHER COMPLIMENTARY LYNX PRODUCTS, VIST LYNXGRILLS.COM

PRODUCT SPECIFICATIONS & INSTALLATION